

# OWNER'S MANUAL SR-2024N & SR-2236N Slip Roll



#### **REPLACEMENT PARTS**

Replacement parts for this tool are available directly from JET Equipment & Tools. To place an order, call 1-800-274-6848. Please have the following information ready:

- 1. Visa, MasterCard, or Discover Card number
- 2. Expiration date
- 3. Part number listed within this manual
- 4. Shipping address other than a Post Office box.

#### REPLACEMENT PART WARRANTY

JET Equipment & Tools makes every effort to assure that parts meet high quality and durability standards and warrants to the original retail consumer/purchaser of our parts that each such part(s) to be free from defects in materials and workmanship for a period of thirty (30) days from the date of purchase.


#### **PROOF OF PURCHASE**

Please retain your dated sales receipt as proof of purchase to validate the warranty period.

#### LIMITED TOOL AND EQUIPMENT WARRANTY



original retail consumer/purchaser of our products that each product be free from defects in materials and workmanship as follows: 1 YEAR LIMITED WARRANTY ON THIS JET PRODUCT. Warranty does not apply to defects due directly or indirectly to misuse, abuse, negligence or accidents, repairs or alterations outside our facilities or to a lack of maintenance. JET LIMITS ALL IMPLIED WARRANTIES TO THE PERIOD SPECIFIED ABOVE FROM



WARRANTIES OR MECHANTABILITY AND FITNESS ARE EXCLUDED. SOME STATES DO NOT ALLOW LIMITATIONS ON HOW LONG THE IMPLIED WARRANTY LASTS, SO THE ABOVE LIMITATION MAY NOT APPLY TO YOU. JET SHALL IN NO EVENT BE LIABLE FOR DEATH, INJURIES TO PERSONS OR PROPERTY OR FOR INCIDENTAL, CONTINGENT, SPECIAL OR CONSEQUENTIAL DAMAGES ARISING FROM THE USE OF OUR PRODUCTS. SOME STATES DO NOT ALLOW THE EXCLUSION OR LIMITATION OF INCIDENTAL OR CONSEQUENTIAL DAMAGES, SO THE ABOVE LIMITATION OR EXCLUSION MAY NOT APPLY TO YOU. To take advantage of this warranty, the product or part must be returned for examination, postage prepaid, to an authorized service station designated by our Auburn office. Proof of purchase date and an explanation of the complaint must accompany the merchandise. If our inspection discloses a defect, JET will either repair or replacement, if you are

product or refund the purchase price, if we cannot readily and quickly product a legislation of the purchase price, if we cannot readily and quickly product a legislation of the purchase price, if we cannot readily and quickly product or refund the purchase price, if we cannot readily and quickly product or refund the purchase price, if we cannot readily and quickly product or refund the purchase price, if we cannot readily and quickly product or refund the purchase price, if we cannot readily and quickly product or refund the purchase price, if we cannot readily and quickly product or refund the purchase price, if we cannot readily and quickly product or refund the purchase price.

willing to accept such refund. JET will return repaired product or replacement at JET's expense, but if it is determined there is no defect, or that the defect resulted from causes not within the scope of JET's warranty, then the user must bear the cost of storing and returning the product. This warranty gives you specific legal rights, and you have other rights, which vary, from state to state.


JET Equipment & Tools • P.O. Box 1349, Auburn, WA 98071-1349 • (253) 351-6000


#### **MARNING**

For your own safety, read the owner's manual before operating the slip roll.

This slip roll is designed and intended for use by properly trained and experienced personnel only. If you are not familiar with the proper and safe operation of a slip roll, do not use until proper training and knowledge has been obtained.

- KEEP GUARDS IN PLACE and in working order.
- 2. **KEEP ALL BODY PARTS AWAY FROM MOVING PARTS.** Avoid placing any part of your body near belts, cutters, gears, etc.
- 3. **DO NOT EXCEED GAUGE RATED CAPACITY** on this slip roll, 20 gauge for SR-2024N and 22 gauge for SR-2236N.
- 4. KEEP THE WORK AREA CLEAN. Cluttered areas and work benches invite accidents.
- 5. **KEEP CHILDREN AWAY.** All visitors should be kept a safe distance from the work area.
- 6. MAKE THE WORKSHOP KID PROOF with padlocks, master switches, or by removing starter keys.
- DON'T FORCE THE MACHINE. It will do the job better and safer at the rate for which it was designed.
- 8. **USE THE RIGHT MACHINE.** Don't force a machine or attachment to do a job for which it was not designed.
- WEAR PROPER APPAREL. Do not wear loose clothing, gloves, neckties, rings, bracelets, or other
  jewelry which may get caught in moving parts. Non-slip footwear is recommended. Wear protective
  hair covering to contain long hair.
- 10. **ALWAYS USE SAFETY GLASSES.** Also use face or dust masks if the cutting operation is dusty. Everyday eyeglasses only have impact resistant lenses; they are not safety glasses.
- 11. DON'T OVERREACH. Keep proper footing and balance at all times.
- 12. **MAINTAIN TOOLS WITH CARE.** Keep tools sharp and clean for the best and safest performance. Follow instructions for lubricating and changing accessories.
- 13. NEVER STAND ON A MACHINE. Serious injury could occur if the machine tipped.
- 14. CHECK DAMAGED PARTS. Before further use of the machine, a guard or other part that is damaged should be carefully checked to determine that it will operate properly and perform its intended function check for alignment of moving parts, binding of moving parts, breakage of parts, mounting, and any other conditions that may affect its operation. A guard or other part that is damaged should be properly repaired or replaced.
- 15. SHEET METAL STOCK HAS SHARP EDGES. To prevent cuts, use caution when handling.
- 16. **KEEP HANDS AND FINGERS** clear of the area in front and rear of the rolls.
- 17. DO NOT USE THE MACHINE for any purpose other than for which it was designed
- 18. FAILURE TO COMPLY with all of these warnings may cause serious injury.
- 19. **SOME DUST CREATED BY** power sanding, sawing, grinding, drilling and other construction activities contains chemicals known to cause cancer, birth defects or other reproductive harm. Some examples of these chemicals are:
- Lead from lead based paint
- Crystalline silica from bricks and cement and other masonry products, and
- Arsenic and chromium from chemically-treated lumber.
- 20. YOUR RISK FROM THOSE EXPOSURES varies, depending on how often you do this type of work. To reduce your exposure to these chemicals: work in a well ventilated area, and work with approved safety equipment, such as those dust masks that are specifically designed to filter out microscopic particles
- 21. DO NOT OPERATE TOOL while under the influence of drugs, alcohol or any medication.





by removing the outer hex nut #7, and gear



Lightly oil the rolls when not in use to prevent rust.

### **Rear Roll**

1. The rear roll #25 can be adjusted to control the radius by turning adjustment knobs #13.

## Breakdown for the SR-2024N & SR-2236N Slip Roll

